





info@fuhr-gmbh.com

N3

Typ FWK-A2 Cartridge Filter Housing

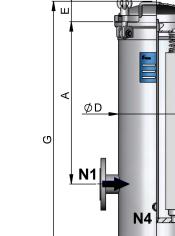
The filter housing type FWK-A2 are cheap welded stainless steel constructions to install 5 or 7 double open end filter cartridges. Alternatively filter cartridges with 222-adaptor (Code 8) can be used. They consist of a cylindrical vessel with welded boiler dished head. The casted lid is hinged and sealed by an O-ring and closed by eye-bolts. The inlet (N1) is located sidewise to the shell, the outlet (N2) on the opposite side above the lower boiler dished head. The filter cartridge of the type DOE tight on cutting edge with spring adaptor, the adapter 222-cartridge on a double O-ring. The filter cartridges are passed through from the outside to the inside. The housings are equipped with welded bottom lugs.

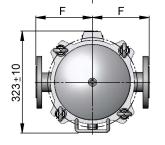


FWK-A2)
--------	---

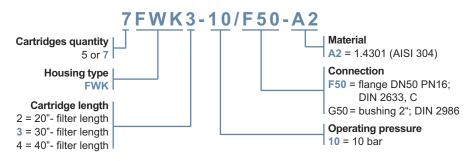
Inlet- and Outlet connection (N1/N2)	flange DN50 or Rp 2" bushing (female)					
Vent (N3)	Rp 1/4"					
Drain (N4)	R 3/4"					
Material	stainless steel AISI 304 (1.4301)					
Gasket	O-ring FPM*					
Max. pressure	10 bar					
Max. temperature	-10/+80°C					

^{*} other gasket materials are possible





ORDERING INFORMATIONS F. FILTER HOUSING FWK-A2



DIMENSIONS FWK-A2

Housing type	Cartridge length (mm)	A (mm)	B (mm)	C (mm)	D (mm)	E (mm)	F (G50) (mm)	F (F50) (mm)	G (mm)
5(7)FWK2	496 - 508	513	673	120	ø240	65	155	179	858
5(7)FWK3	744 - 762	763	923	120	ø240	65	155	179	1108
5(7)FWK4	992 - 1016	1017	1177	120	ø240	65	155	179	1362

Subject to technical alterations. AL1068-00

